

Delpha Construction Co., Ltd.

Stock Code:2530

2022 Institutional Investor Conference

2022.12.06

Content

- Disclaimer
- **2** Company Profile
- **Financial Overview**
- Business Operation



Disclaimer

The estimated information referred in this presentation and the simultaneous release of relevant information is based on Delpha Construction's information derived from the Company data and the overall

economic development.

Such estimated information will be subject to risks, uncertainties and inferences that will be partly out of our control and the actual results may differ materially from these estimated information. This may be due to various factors including but not limited to the increase in raw material costs, market demand, changes in various policies and ordinances, the financial and economic conditions and other risks beyond Delpha Construction's control.

The information provided in this presentation does not express or imply any representation as to its correctness, completeness or reliability per does it.

any representation as to its correctness, completeness or reliability nor does it represent a complete statement of Delpha Construction, the state of the industry or any subsequent major developments. The outlook for the future reflects response Delpha Construction so far the views for the future, for these views, if there are any changes or adjustments for the future, Delpha Construction does not guarantee the correctness of the present information and does not have the update or amendment presentation information content responsibility.

This presentation and its contents shall not be freely accessible to any third party without the written permission of Delpha Construction.







Delpha Construction Since 1960

60 YEARS OF HISTORY

1960 1964 1978

Renamed to

1985

1995

1997

Subsidiary: Dahyoung

Real

Estate Development Co., Ltd.

1998

Subsidiary: Huachien

Development Co., Ltd.

2019

2021

2022/5

Capital

1.15 Billion

5.21 Billion

8.4 Billion

traded

on

the

Taiwan Stock

Exchange.(2530)

Company

officially listed and

Billion

Development Co., Ltd.

Dahyoung Real Estate

Disbanded subsidiary

Construction Co., Ltd."

Subsidary: Huajian

capital changed to NT\$8.4

billion.

with the amount of paid-in

to increase capital by cash,

Conducted private

placement

"Delpha Construction Co., Ltd . Renamed to current name

Renamed to "Delpha Industries Co., Ltd.

Delpha Canvas

Co., Ltd.

Initially established, "Taiwan Shoelace Factory Corp.





Huajian Construction Co., Ltd.

A-class construction company

Date of Establishment: March 2021

Capital: NT\$350 million

Contracted Construction:

- Metro Building
- Delpha Jing
- Rising City
- Qingxi Section Case B
- Xinzhan Section
- Shanjie Section
- Centre For The Future







Huachien Development Co., Ltd.

Date of Establishment: June 1998

Capital: NT\$312 million

Achievement:

Urban Renewal Projects on Taiyuan Road, Datong District, Taipei City







Consolidated Balance Sheet

Unit: NT\$1,000

Item	2018	2019	2020	2021	2022Q3	
Current assets	4,990,988	4,985,390	8,433,839	17,389,221	19,566,688	
Property, plant and equipment	120,413	118,586	117,874	118,562	119,108	
Intangible assets	-	-	-	11,410	11,410	
Other assets	26,991	45,753	79,153	56,923	43,415	
Total assets	5,138,392	5,149,729	8,630,866	17,576,116	19,740,621	
Current liabilities	983,792	1,792,993	2,220,003	5,039,111	8,467,678	
Non-Current liabilities	742,686	12,328	12,328 10,305 3,896,85		1,120,722	
Total liabilities	1,726,478	1,805,321	2,230,308	8,935,962	9,588,400	
Equity attributable to owner of the parent company	3,244,403	3,113,038	6,148,136	8,393,662	9,909,286	
Capital stock	2,707,525	2,707,525	5,207,525	7,207,525	8,399,880	
Capital reserve	11,381	9,141	658,613	1,018,613	1,257,084	
Retained earnings	477,355	373,086	281,438	166,227	251,744	
Other equity	(5,322)	(3,789)	560	1,297	578	
Treasury stock	(27,761)	<u>-</u>	-	-	_	
Non-controlling interests	248,736	258,445	252,422	246,492	242,935	
Total equity	3,411,914	3,344,408	6,400,558	8,640,154	10,152,221	



Consolidated Income Statement

Unit: NT\$1,000

Item	2018	2019	2020	2021	2022Q3
Operating income	1,212,121	10,170	87,377	8,718	655,169
Gross profit/loss	198,053	8,265	25,427	8,718	177,140
Operating profit/loss	68,178	(67,951)	(63,943)	(86,997)	80,822
Non-operating income and expense	(33,514)	(5,898)	(30,717)	(31,834)	6,169
Net profit(loss) before tax	34,664	(73,849)	(94,660)	(118,831)	86,991
Net profit(loss) of continuing operations in the current period	20,066	(75,294)	(95,668)	(120,553)	81,960
Loss of discontinued operations	(577)	3,003	1,097	149	(719)
Net loss of current period	19,489	(72,291)	(94,571)	(120,404)	81,241
Net profit/loss attributable to owner of the parent company	26,874	(68,696)	(89,645)	(114,623)	85,517
Net profit/loss attributable to non- controlling interest	(6,808)	(6,598)	(6,023)	(5,930)	(3,557)
Total comprehensive profit/loss attributable to owner of the parent company	26,301	(65,696)	(88,548)	(114,474)	84,798
Total comprehensive income attributable to non-controlling interest	(6,812)	(6,595)	(6,023)	(5,930)	(3,557)

Financial Data

Unit: NT\$1,000

ltem	2018	2019	2020	2021	2022Q3
Net worth per share	11.80	11.40	11.81	11.65	11.80
Earnings per share	0.10	(0.25)	(0.32)	(0.20)	0.11
Cash dividend	0.30	0.10	-	-	-





Building our own Business Operations-Maximize Shareholders' and the Company's Value



Cultivate suitable land and develop by the means of self and joint-construction, urban renewal and reconstruction of at-risk buildings





First time buying, firsttime moving homeowners

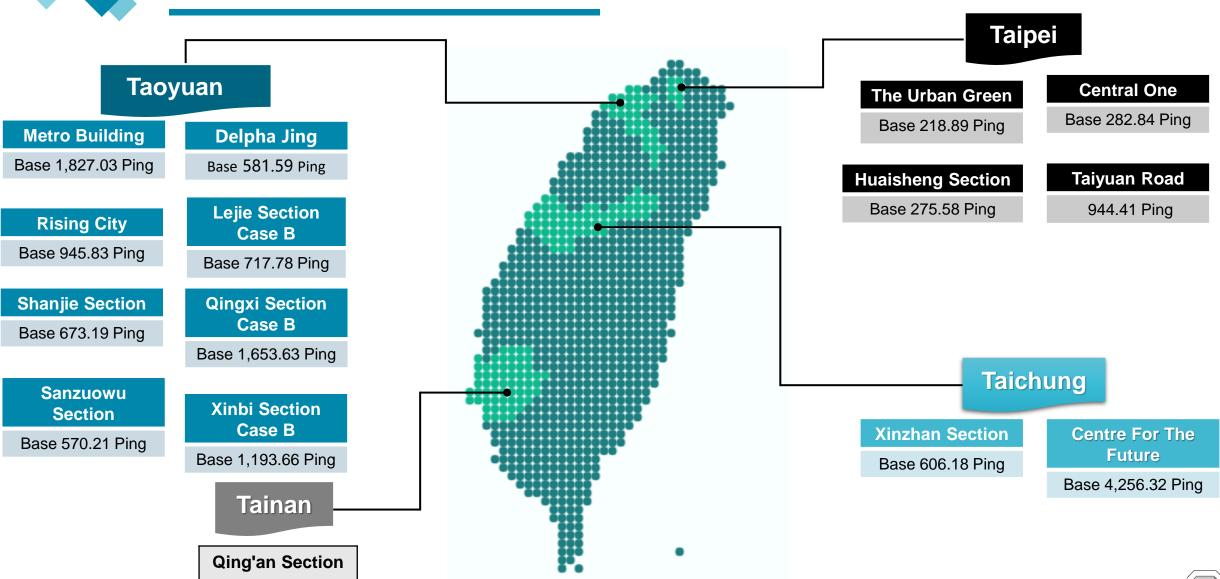
Those moving homes and pursuing high-quality housing

New era technology business office



Promotion Area

Base1,416.98 Ping











Taoyuan A10

Location:

Ln. 111, Sec. 3, Nanshan Rd., Luzhu Dist., Taoyuan City.





Chinese Architectural Golden Stone Award Outstanding Building Design





Taoyuan A18

Location:

Intersection of Yongtai Rd. and Gongyuan Rd., Zhongli Dist., Taoyuan City.







Taoyuan A7

Location:

Intersection of Lexue 2st Rd. and Lexue 3st Rd., Guishan Dist., Taoyuan City.





THSR Taichung



Location: Intersection of Gaotie 3rd Rd.,and Zhanqu 1st Rd Wuri Dist., Taichung City



Upcoming Construction Projects

Self and Joint Construction

Code Area

2023

Qingxi Section Case B

Zhongli District, Taoyuan City

Xinbi Section Case B

Luzhu District, Taoyuan City

Shanjie Section

Guishan, District, Taoyuan City

Sanzuowu Section

Zhongli District, Taoyuan City

Xinzhan Section

Shalu District, Taichung City

Qing'an Section

Shanhua District, Tainan City

2024

Lejie Section Case B

Guishan, District, Taoyuan City





Upcoming Construction Projects

2 Urban Renewal

Code

Area

Type

Process

Taiyuan Road

Datong District, Taipei City Right Transfer and joint construction

Business and right transfer proposal are submitted altogether in 2020 Q2

Huaisheng Section

Da'an District, Taipei City

Right Transfer

Business and right transfer proposal are declared in 2020 Q2

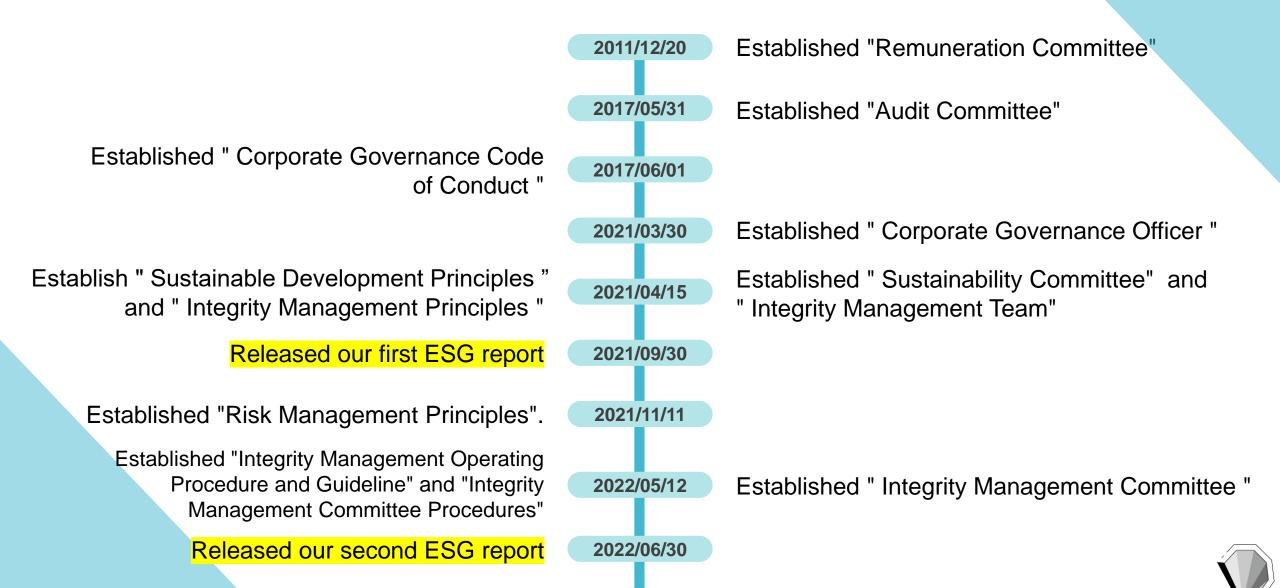




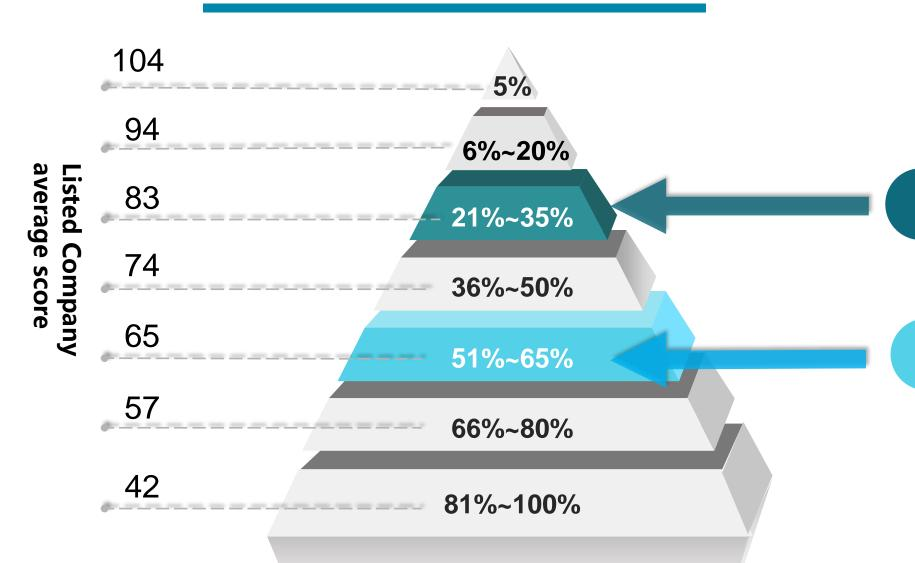
Date of Completion

Case	Area	Means	Estimated Sales (Bn)	2022	2023	2024	2025	2026	2027	2028	2029
Central One	Taipei	Joint construction	0.44	Q2							
The Urban Green	Taipei	Self construction	1.57	Q4							
Metro Building	Taoyuan	Joint construction	3.65		Q1						
Delpha Jing	Taoyuan	Self construction	1.25		Q3						
Rising City	Taoyuan	Joint construction	2.20		Q3						
Qingxi Section Case B	Taoyuan	Self construction	3.64			Q1					
Xinzhan Section	Taichung	Self construction	1.24			Q1					
Shanjie Section	Taoyuan	Joint construction	1.68			Q3					
Qing'an Section	Tainan	Self construction	2.20			Q4					
Xinbi Section Case B	Taoyuan	Self construction	2.44				Q1				
Lejie Section Case B	Taoyuan	Self construction	1.90				Q2				
Sanzuowu Section	Taoyuan	Self construction	1.18				Q3				
Centre For The Future	Taichung	Self construction	15.53				Q3				
Huaisheng Urban Renewal Project	Taipei	Urban Renewal	3.91						Q1		
Taiyuan Road Urban Renewal Project	Taipei	Urban Renewal	8.29								Q2

The Operations of Corporate Governance (ESG)



The result of 2021 Corporate Governance Evaluation System





2021 **Evaluation Result**

2020 Evaluation Result









